

Comprehension

Expository Text Structure

Text Structure Reflection

Objective

The student will identify text structures.


Materials

- Expository text
 - Choose text within students' instructional-independent reading level range. Choose a book or a passage that demonstrates one of the expository text structures (e.g., cause and effect, problem and solution, question and answer, compare and contrast, description, and sequence). Note: Lists of expository books corresponding to various text structures can be found on the Internet.
- Student sheets (Activity Master C.023.SS1a C.023.SS1f) Choose the text structure graphic organizer that corresponds to the selected text.
- Expository text structure reference card (Activity Master C.023.AM1)
- Pencil

Activity

Students record information related to text structure using a graphic organizer.

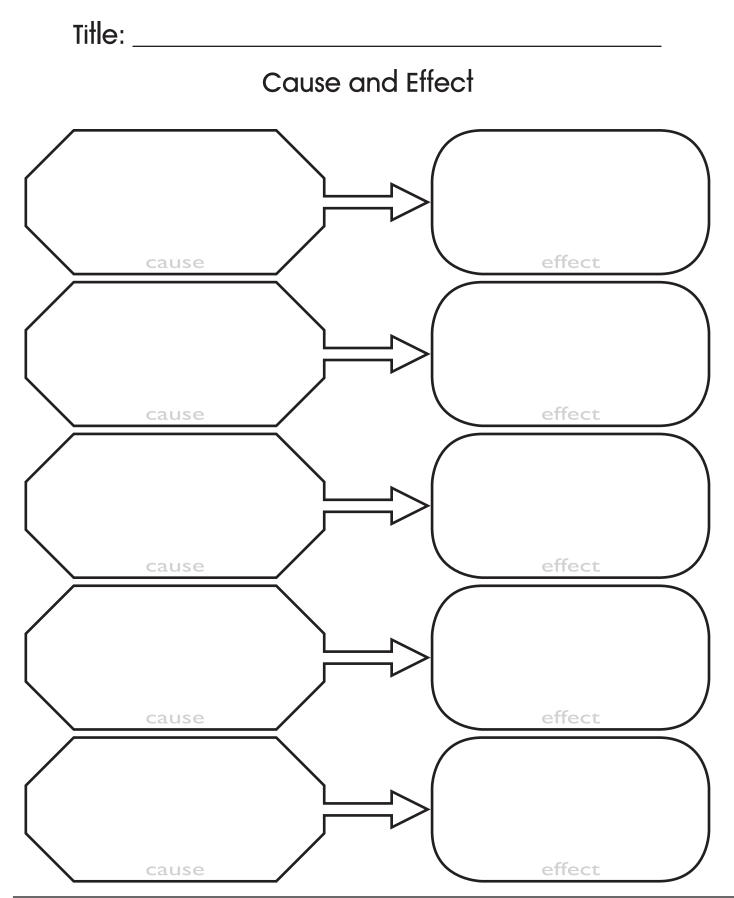
- 1. Provide the student with a copy of the text, reference card, and a student sheet.
- 2. Student reads or reviews the text.
- 3. Notes the organization of the text and any words that are used to signal or cue the reader to the type of text structure. Use reference card, if necessary.
- 4. Completes graphic organizer.
- 5. Teacher evaluation



Extensions and Adaptations

- Discuss text with partner and complete a graphic organizer together.
- Choose two texts on same topic, but with different text structures and compare.
- Determine the text structure by answering questions (Activity Master C.023.SS2).
- Use other graphic organizers (Activity Master C.023.SS3a C.023.SS3f).

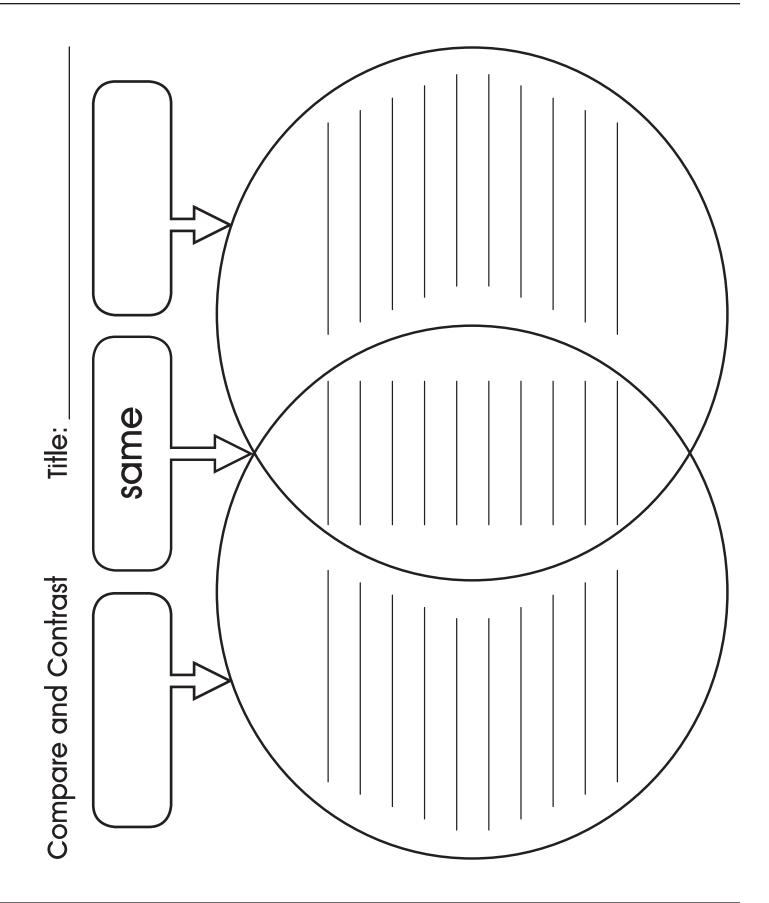
Text Structure Reflection





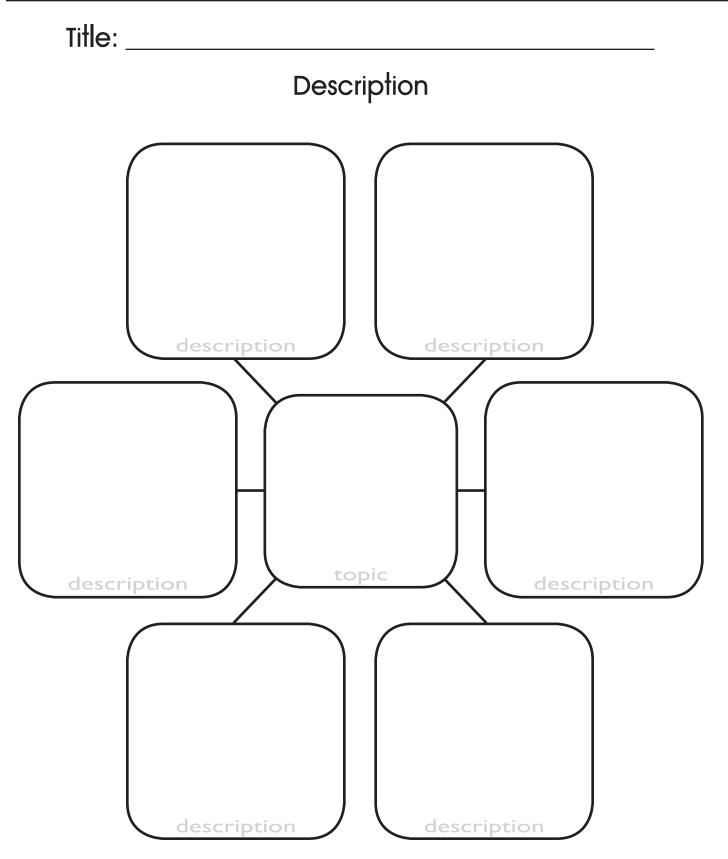
C.023.SSIb

Text Structure Reflection



Text Structure Reflection



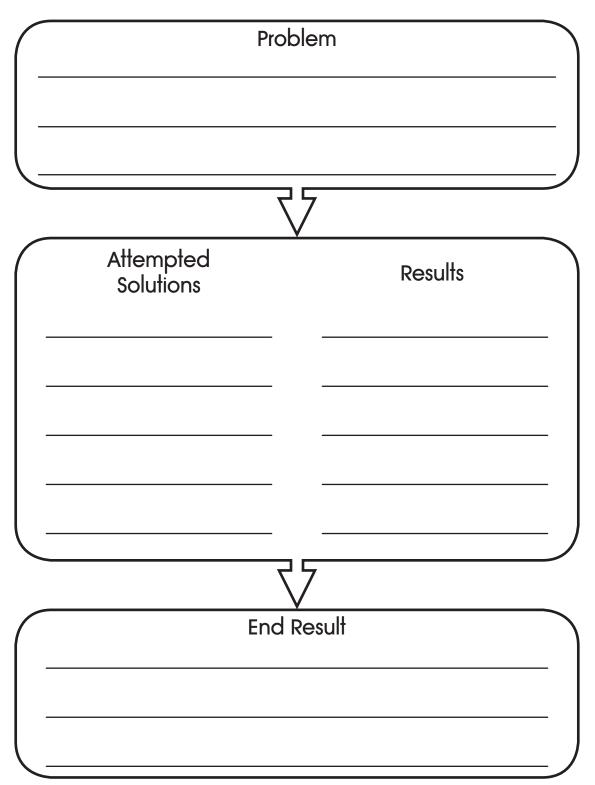




Text Structure Reflection

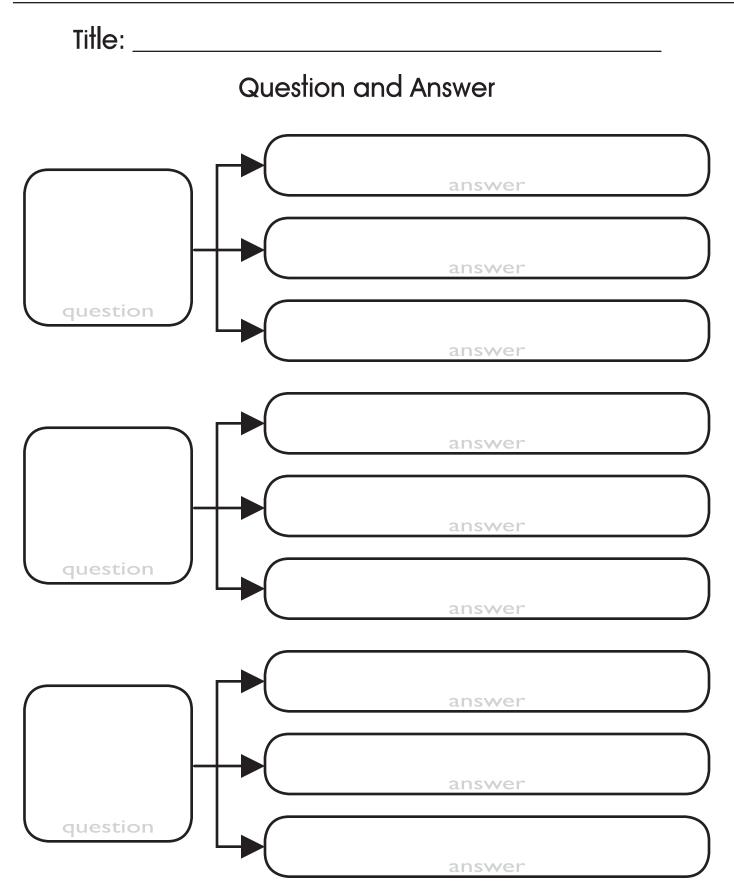
Title: _____

Problem and Solution



Text Structure Reflection

C.023.SSIe



C.023.SSIf

Text Structure Reflection

