# **Phonics**

#### Syllable Patterns

#### Syllable Closed Sort

#### **Objective**

The student will segment syllables in words.

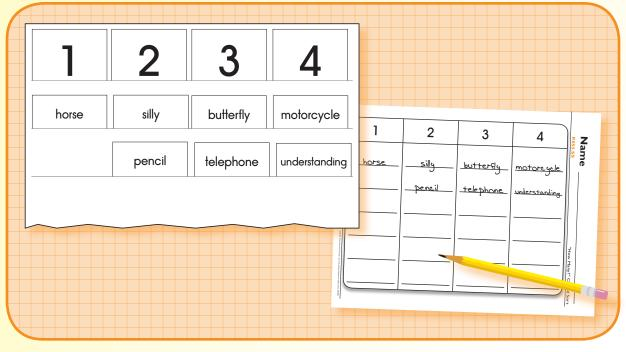


- Pocket Chart
- Header cards (Activity Master P.055.AM1)
- Syllable word cards (Activity Master P.055.AM2a P.055.AM2d)
- Student sheet (Activity Master P.055.SS)
- Pencils

### Activity

#### Students sort words by the number of syllables.

- 1. Place the header cards across the top row of the pocket chart. Place the word cards face down in a stack. Provide each student with a student sheet.
- 2. Taking turns, students select the top card and read the word (e.g., "basket").
- 3. Say the word again segmenting it by syllables (i.e., "bas-ket"). Count the number of syllables (i.e., "2").
- 4. Place the word in the column on the pocket chart that corresponds to the number of syllables. Record the word in the corresponding column on the student sheet.
- 5. Continue until all words are sorted and recorded.
- 6. Teacher evaluation




### Extensions and Adaptations

- Sort by number of phonemes.
- Make and use other word cards (Activity Master P.055.AM2d).

**P.055** 

## **Phonics**

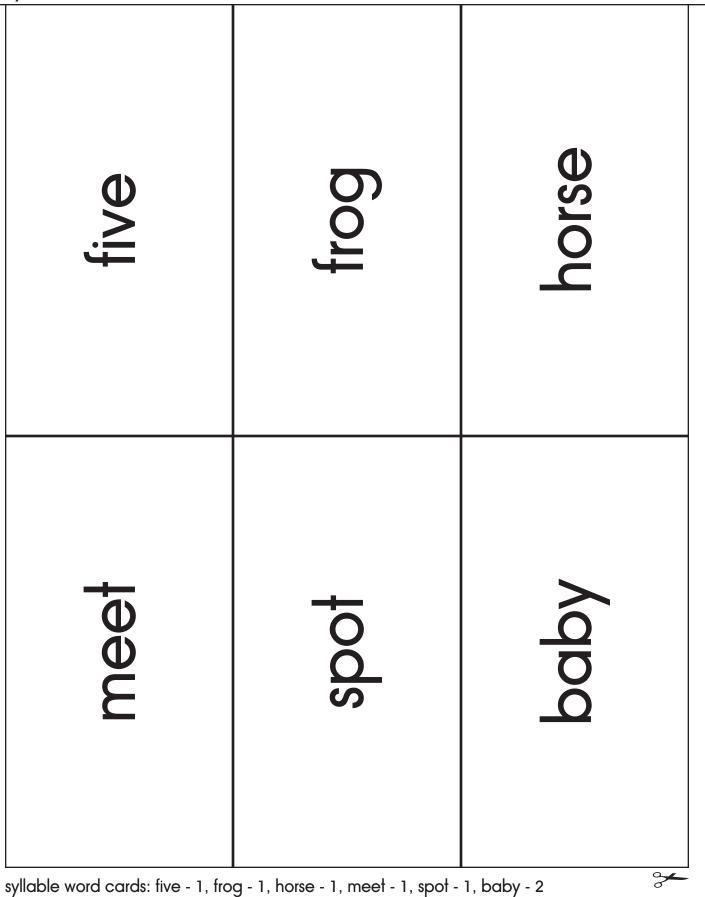


K-I Student Center Activities: Phonics



Syllable Closed Sort

P.055.AM2a





P.055.AM2b		Syllable Closed Sort
beanut	bencil	Silly
syllable word cards: peanut -	2. pencil - 2. silly - 2.	elephant %



Syllable Closed Sort

Syllable Closed Sort		P.055.AM2c
butterfly	łelephone	panana
Nigoto more order principality	cateboliar 3 papara 3	aligator
syllable word cards: butterfly - 3, telephone - 3, banana - 3, watermelon - 4, caterpillar - 4, alligator - 4		



P.055.AM2d		Syllable Closed Sort
understanding	motorycle	

syllable and blank word cards: understanding - 4, motorcycle - 4

8

# Name

### Syllable Closed Sort

P.055.SS

4	
n	
R	